# Clarius®



#### **PRODUCT CODES**

IS-8 Small Clarius PLUS Infra-Red Illuminator 850nm

IS-9 Small Clarius PLUS Infra-Red Illuminator 940nm

## **FEATURES**

Latest Dual Core® SMT LED technology

Distances up to 132m (434')

Angle 10°, 30°, 60°, & 95°

Elliptical beam profiles

850nm or 940nm wavelengths

Low power consumption (15W)

Long life

5 year warranty

IP66 weather proof rating

Built-in photocell IR On/Off

Photocell following contact

Telemetry input for camera day/night remote switching

12-32V DC / 24V AC +/-10%

CleanLITE® Self cleaning lens coating technology

High quality anodised aluminium heatsink

Pressure equalisation vent

## Small IR LED Illuminator

The Clarius® Plus range of high performance Infra-Red LED illuminators are designed to provide class leading performance, long life and ultra low maintenance.

Incorporating the latest surface mount **Dual Care®** LED's with enhanced optical output and outstanding reliability, they deliver excellent night-time images.

Each unit is fitted with integrated control circuitry to carefully control LED output, delivering consistent illumination and projected working life in excess of 10 years.

The Clarius® Plus range of illuminators includes a new interchangeable lens diffuser system; which allows the user to quickly and easily alter the angle of illumination. Elliptical beam profiles allow more light to be delivered where it is needed, allowing both longer distances and minimising light wastage. The system also helps to prevent overexposure of foreground objects.

As standard the illuminator includes interchangeable lensing to deliver 10° circular, 30°, 60°, and 95° elliptical beam profiles.

Installation is quick and easy, requiring only 12-32V DC / 24V AC +/-10%.



## **Recommended PSU**

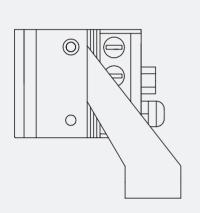
ALT-30-24

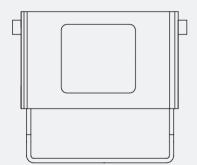


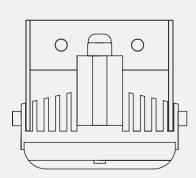
Product Code	Wavelength	Angle	Disto	ınce	FC	V
IS-8	850nm	10° - Circular 30° - Elliptical 60° - Elliptical 95° - Elliptical	132m 66m 42m 21m	434' 217' 138' 69'	23m 35m 49m 46m	76' 116' 159' 151'
IS-9	940nm	10° - Circular 30° - Elliptical 60° - Elliptical 95° - Elliptical	81m 39m 24m 12m	266' 128' 79' 39'	14m 21m 28m 26m	47' 69' 91' 86'

Other angles available on request.

# **TECHNICAL SPECIFICATIONS**







#### GENERAL

Construction Front Window

High Efficiency Surface Mount High Power Dual

Core® With Advanced Current Limited Integral Control Circuitry

Robust High Quality Aluminium Extrusion

Polycarbonate High Transmission Protective (Vandal

Proof) IR Filter with CleanLITE® Technology

Black Anodised

3m (9ft) including Photocell Following Contact &

Remote Telemetry Input

Prevents Thermal Expansion & Pressure Cycling

Adjustable 20 - 70 Lux Adjustable 10% - 100% -50° to 50°C (-58° to 122°F)

750g (1.6lbs)

Powder Coated Stainless Steel Wall Mount 68 x 110 x 78mm (2.68" x 4.33" x 3.07")

**ELECTRICAL** 

Photocell
Illumination
Operating Temperature
Weight
Mount
Dimensions

12-32V DC or 24V AC +/-10%

(Luminaires)

0.6A at 24V AC

15W

WAVELENGTH

850nm (Semi Covert). Faint Red Glow Only Standard Optional 940nm (Covert). Minimal Visible Glow

**CERTIFICATIONS** 

WEEE	Waste Electrical & Electronic Equipment European Directive 202/96/EC	Environmental IEC/EN 60529	IP66
		IEC/EN 62262	IK09
RoHS	Restriction Of Hazardous Substance European	EN 50130-5	(Alarm-environmental)
	Directive 202/95/EC	N2580, EN 50581	(RoHS), REACH
		USA	
CE-EMC EN 61547	(Lighting-Immunity)	cULus	UL 2108 UL 8750
EN 55015 EN 62493	(Lighting-Emission) (Lighting-EMF)	FCC	Class B
EN 50130-4	(Alarm-EMC)	AUS	RCM (AS/NZS CISPR 22 Class B)
CE-LVD			,
EN 60598-1	(Luminaires-General)		



EN 62368-1 / EN 60950-22

EN 62471 (LED safety)

